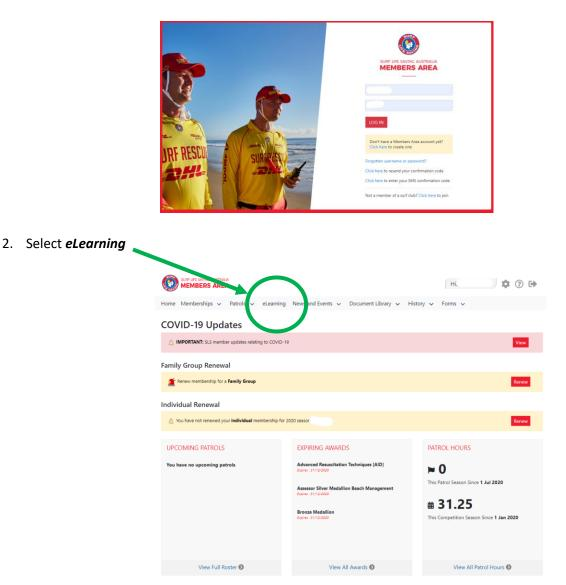
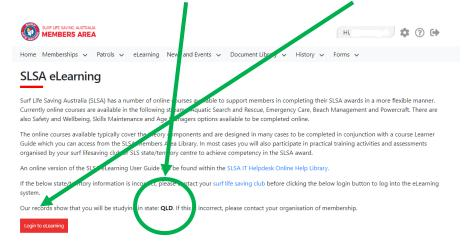
SLSA MEMBERS AREA – HOW TO GUIDE Locating Skills Maintenance resources (for completion by member)

1. Log into the SLSA Members Area (members.sls.com.au)



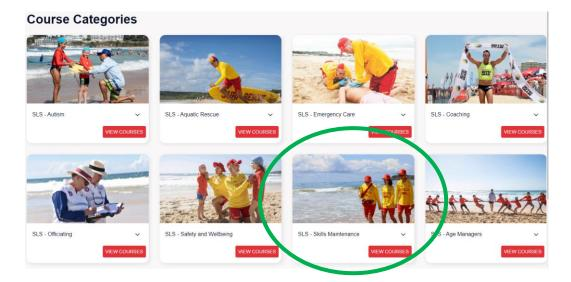
3. Check that you are registered for training QLD before selecting Login to eLearning



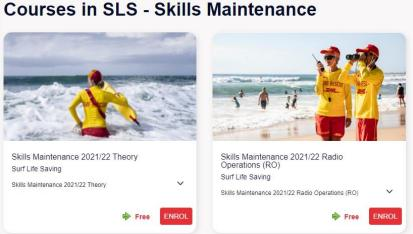
4. Select Training Library from the Menu on the left (automatically appears when using a computer/laptop). If Menu does not appear click here to open on another device (ie smartphone).

Par	S Level ticipant ername/Email	Welcome LMS Level: Participar
	⊡ Logout	This account allows you to mana
	My Training	
Q	Help	

5. Select *View Courses* under the *SLS – Skills Maintenance* Course Category



6. Click *Enrol* for the course that's relevant to you.



7. Once enrolled, you will find the training modules that you will need to complete for your Skills Maintenance theory in *My Training* on the Home Menu.

٢	
•	=
LMS Level Participant Username/Email	Welcome
⊡ Logout	LMS Level: Participar This account allows you to mana
Home	
Training Library	
Training Event	
My Training	
C Help	

8. Once you have watched the theory video and completed all questions, members will have access to download/send/print their Certificate of Completion for presentation to your Club/CTO:

